ZANEEN®

LED1 PORTABLE

D74000-

base number

Finish Options

1.To build a product code in our configurator select the specify button on the base model # product page

2. To build a manual product code on this datasheet choose from the options listed below in blue font and add the suffix to the base model #

GENERAL

PHYSICAL

Shape: Abstract
Length (mm): 370
Length (in): 14 ⁹ / ₁₆
Width (mm): 170
Width (in): 6 11/16
Height (mm): 300
Height (in): 11 ¹³ / ₁₆
Light Distribution: Downlight
Fixture Finish: WAL / ASH / OAK / BLK / WHI
Fixture Material: Wood

Cable Details: 1800mm / 70.87" cord and plug

Upon Request: Bolt Down

ELECTRICAL

Lamp Type: LED	
Input Wattage (W): 16	
Dimming: Touch Dimming	
Driver Location: Inline Transformer Plug	
Input Voltage (V): 120	

LED

Color Temperature (°K): 2700	
Max. Delivered Lumen (lm): Max 800	
CRI: >97 CRI	
Lamp Life (hrs): E0000	

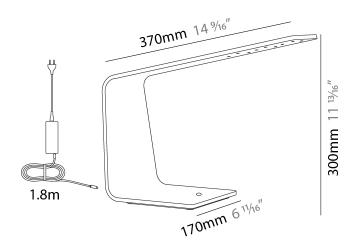
OPTICAL

RATINGS AND CERTIFICATIONS

Certified By: Certified for North American Standards IP rating: IP20

PROJECT		
TYPE		
SPECIFIER		
QUANTITY		
DATE		





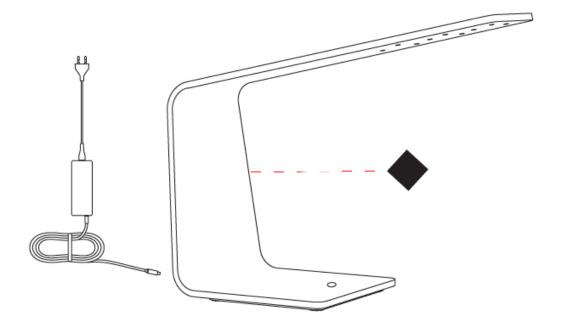




LED1 PORTABLE

D74000-

PROJECT
ГҮРЕ
SPECIFIER
QUANTITY
DATE







LED4 PORTABLE

D74002-

base number

Finish Options

 $1. To \ build\ a\ product\ code\ in\ our\ configurator\ select\ the\ specify\ button\ on\ the\ base\ model\ \#\ product\ page$

2. To build a manual product code on this datasheet choose from the options listed below in blue font and add the suffix to the base model #

GENERAL

Series: Planko	
Subseries: LED4	
Brand: Tunto	
Division: Design	
Mounting Type: Portable	
Mounting Location: Table	
Subcategory: Table	

PHYSICAL	
Shape: Abstract	
Length (mm): 550	
Length (in): 21 ⁵ / ₈	
Width (mm): 155	
Width (in): 6 1/8	
Height (mm): 520	
Height (in): 20 ½	
Light Distribution: Downlight	
Fixture Finish: WAL / ASH / OAK / BLK / WHI	
Fixture Material: Wood	
Cable Details: 1800mm / 70.87" cord and plug	

ELECTRICAL

Upon Request: Bolt Down

ELECTRICAL	
Lamp Type: LED	
Input Wattage (W): 16	
Dimming: Touch Dimming	
Driver Location: Inline Transformer Plug	
Input Voltage (V): 120	

LED

Color Temperature (°K): 2700	
Max. Delivered Lumen (lm): Max 800	
CRI: >97 CRI	
Lamp Life (hrs): 50000	

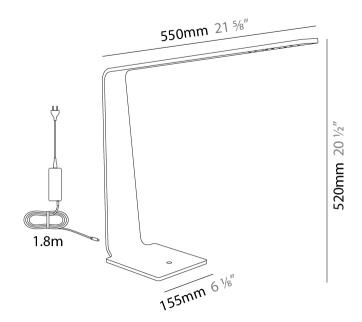
OPTICAL

RATINGS AND CERTIFICATIONS

Certified By: Certified for North American Standards
IP rating: IP20

PROJECT	
ТҮРЕ	-
SPECIFIER	
QUANTITY	
DATE	





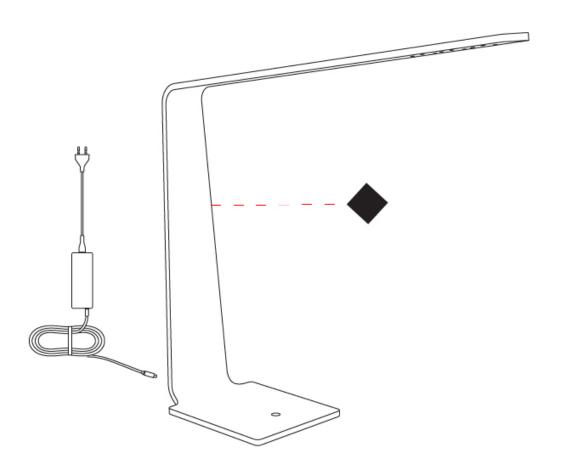




LED4 PORTABLE

D74002-

PROJECT	
YPE	
SPECIFIER	
QUANTITY	
DATE	







LED8 PORTABLE

D74003-

base number C

Charging

Finish Options

1.To build a product code in our configurator select the specify button on the base model # product page

2. To build a manual product code on this datasheet choose from the options listed below in blue font and add the suffix to the base model #

GENERAL

Series: Planko	
Subseries: LED8	
Brand: Tunto	
Division: Design	
Mounting Type: Portable	
Mounting Location: Table	
Subcategory: Table	

Mounting Type: Portable Mounting Location: Table Subcategory: Table PHYSICAL Shape: Abstract Length (mm): 570 Length (in): 22 ½ 6 Width (mm): 180 Width (in): 7 ½ 6 Height (mm): 545 Height (in): 21 ½ 6 Light Distribution: Downlight Weight (kg): 1.4 Weight (lbs): 3.09 Fixture Finish: WAL / ASH / OAK / BLK / WHI Fixture Material: Wood Cable Details: 1800mm / 70.87" cord and plug	Division: Design
Subcategory: Table PHYSICAL Shape: Abstract Length (mm): 570 Length (in): 22 ½ Width (mm): 180 Width (in): 7 ½ Height (mm): 545 Height (in): 21 ½ Light Distribution: Downlight Weight (kg): 1.4 Weight (lbs): 3.09 Fixture Finish: WAL / ASH / OAK / BLK / WHI Fixture Material: Wood	Mounting Type: Portable
PHYSICAL Shape: Abstract Length (mm): 570 Length (in): 22 ½ Width (mm): 180 Width (in): 7 ½ Height (mm): 545 Height (in): 21 ½ Light Distribution: Downlight Weight (kg): 1.4 Weight (lbs): 3.09 Fixture Finish: WAL / ASH / OAK / BLK / WHI Fixture Material: Wood	Mounting Location: Table
Shape: Abstract Length (mm): 570 Length (in): 22 $\frac{7}{1_{16}}$ Width (mm): 180 Width (in): 7 $\frac{1}{1_{16}}$ Height (mm): 545 Height (in): 21 $\frac{7}{1_{16}}$ Light Distribution: Downlight Weight (kg): 1.4 Weight (lbs): 3.09 Fixture Finish: WAL / ASH / OAK / BLK / WHI Fixture Material: Wood	Subcategory: Table
Length (mm): 570 Length (in): 22 ${}^{7}_{16}$ Width (mm): 180 Width (in): 7 ${}^{1}_{16}$ Height (mm): 545 Height (in): 21 ${}^{7}_{16}$ Light Distribution: Downlight Weight (kg): 1.4 Weight (lbs): 3.09 Fixture Finish: WAL / ASH / OAK / BLK / WHI Fixture Material: Wood	PHYSICAL
Length (in): 22 $\frac{7}{1_{16}}$ Width (mm): 180 Width (in): 7 $\frac{1}{2_{16}}$ Height (mm): 545 Height (in): 21 $\frac{7}{2_{16}}$ Light Distribution: Downlight Weight (kg): 1.4 Weight (lbs): 3.09 Fixture Finish: WAL / ASH / OAK / BLK / WHI Fixture Material: Wood	Shape: Abstract
Width (mm): 180 Width (in): 7 ½ 16 Height (mm): 545 Height (in): 21 ½ 16 Light Distribution: Downlight Weight (kg): 1.4 Weight (lbs): 3.09 Fixture Finish: WAL / ASH / OAK / BLK / WHI Fixture Material: Wood	Length (mm): 570
Width (in): 7 $\frac{1}{1_{16}}$ Height (mm): 545 Height (in): 21 $\frac{1}{1_{16}}$ Light Distribution: Downlight Weight (kg): 1.4 Weight (lbs): 3.09 Fixture Finish: WAL / ASH / OAK / BLK / WHI Fixture Material: Wood	Length (in): 22 1/16
Height (mm): 545 Height (in): 21 $\frac{7}{15}$ Light Distribution: Downlight Weight (kg): 1.4 Weight (lbs): 3.09 Fixture Finish: WAL / ASH / OAK / BLK / WHI Fixture Material: Wood	Width (mm): 180
Height (in): 21 $\frac{7}{16}$ Light Distribution: Downlight Weight (kg): 1.4 Weight (lbs): 3.09 Fixture Finish: WAL / ASH / OAK / BLK / WHI Fixture Material: Wood	Width (in): $7\frac{1}{16}$
Light Distribution: Downlight Weight (kg): 1.4 Weight (lbs): 3.09 Fixture Finish: WAL / ASH / OAK / BLK / WHI Fixture Material: Wood	Height (mm): 545
Weight (kg): 1.4 Weight (lbs): 3.09 Fixture Finish: WAL / ASH / OAK / BLK / WHI Fixture Material: Wood	Height (in): 21 ⁷ / ₁₆
Weight (lbs): 3.09 Fixture Finish: WAL / ASH / OAK / BLK / WHI Fixture Material: Wood	Light Distribution: Downlight
Fixture Finish: WAL / ASH / OAK / BLK / WHI Fixture Material: Wood	Weight (kg): 1.4
Fixture Material: Wood	Weight (lbs): 3.09
	Fixture Finish: WAL / ASH / OAK / BLK / WHI
Cable Details: 1800mm / 70.87" cord and plug	Fixture Material: Wood
	Cable Details: 1800mm / 70.87" cord and plug

ELECTRICAL

Upon Request: Bolt Down

ELECTRICAL
Lamp Type: LED
Input Wattage (W): 22
Total Output Wattage (W): 16
Dimming: Touch Dimming
Driver Location: Inline Transformer Plug
Input Voltage (V): 120

LED

Color Temperature (°K): 2700
Max. Delivered Lumen (lm): Max 800
CRI: >97 CRI
Lamp Life (hrs): 50000

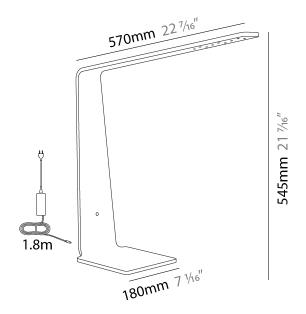
OPTICAL

RATINGS AND CERTIFICATIONS

Certified By: Certified for North American Standards	
IP rating: IP20	

PROJECT			
TYPE			
SPECIFIER			
QUANTITY			
DATE			





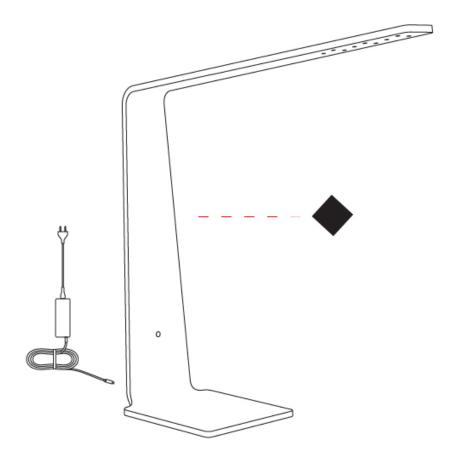




LED8 PORTABLE

D74003-

PROJECT	
ТҮРЕ	,
SPECIFIER	
QUANTITY	
DATE	







PLANKO

COLOR FINISH CHART

PROJECT	
TYPE	
SPECIFIER	
QUANTITY	
DATE	

Fixture Finish









White - WHI

Digital: Not all screens are calibrated the same, and therefore, colors will appear differently between screens. **Physical:** When texture is involved, there will be variations in color, character and tone within a product series and between product families.

Wood is a living, organic material. Hence, the patterns and hues can very, and can change as the material ages. We are not responsible for any natural material transformation and development.





PLANKO

PROJECT		
TYPE		
SPECIFIER		
QUANTITY		
DATE		

LEGEND

T T	Var tr		a × n		special LED (upon request) PGP_PGPW_tunable
<u></u>	floor-mounted	Á	pivotable	⊛	special LED (upon request) RGB, RGBW, tunable, gold+, meat+, art+, fashion+
7	wall and ceiling: recessed and surface mounted	S	rotating	0	warm dim / natural dimming LED
\uparrow	ceiling-mounted and wall-mounted	Œ	illuminate tilted	0	rechargeable battery powered
\rightarrow	wall-mounted	T	color of suspension cable	THESE	fixture with natural vivid LED (upon request)
Y	omni-directional light distribution	← …	length of suspension cable	CRI	color rendering index
	direct light distribution		reflector degree selection	(K)	color temperature
	direct/indirect light distribution	s s	super spot	LM	lumen (luminous flux)
Y	indirect light distribution	*	lens	₩)	efficacy (lumens per watt)
	asymmetric light distribution	8	lens pack	UGR	Unified Glare Rating (UGR) range from 5-40
	aura light distribution	0	shine ring	*	marine grade (AISI 316 stainless steel)
R	round wall or ceiling cut-out	0	integrated shine ring with diffuser	3	walk on
Z)	square wall or ceiling cut-out		free individual colors 01-29	②	drive on
4	the supplied jig specifies the cutout dimensions	Ċ	individual colors: 00 (free of charge), 01-25 (extra charge)	DSC	Dark Sky Compliance
□ +,+	minimum distance (meters) lamp - object	•	luminaire part to be colored (F1)	Ġ	Americans with Disabilities Act (less than 4" off the wall located between 27"-84" from floor)
$\hat{\perp}$	recessed depth		luminaire part to be colored (F2)		lamp protected against explosion
1	ceiling thickness in mm		luminaire part to be colored (F3)		blown glass using traditional methods by master glass blower
1	ceiling thickness selection		luminaire part to be colored (F4)	()	acoustic material
	dimmable DP (phase), DV (0-10V), DD (dali), DS (step-dim)	•	luminaire part to be colored (F5)		protection class I, protection insulation
<u>جه</u>	included or excluded LED driver/transformer/ control gear	•	color of 3-circuit adaptor		protection class II, protection insulation
8	separately switchable	\odot	indirect diffuser	. (II)	ETL Certified to UL and CSA Standards
9	sensor	O	direct diffuser	ւ Մ) ու	UL Certified to UL and CSA Standards
	remote control	1	ball-proof (upon request)	(1)	CSA Certified to UL and CSA Standards
9	available upon request	O	accessory	(Z)	Certified for North American Standards

IP RATING

IP20	protected against ingress of solid bodies greater than 12.5mm (finger)
IP33	protected against ingress of solid bodies greater than 2.5mm protected against sprays of water up to 60 degrees from the vertical (rain)
IP40	protected against ingress of solid bodies greater than 1mm (wire) no protection against the ingress of moisture
IP43	protected against ingress of solid bodies greater than 1mm (wire) protected against sprays of water up to 60 degrees from the vertical (rain)
IP44	protected against ingress of solid bodies greater than 1mm (wire) protected against water splashed from all directions
IP54	protected against limited ingress of dust (wet rooms/covered outdoor areas) protected against water splashed from all directions
IP65	protected against ingress of dust protected against jets of water
IP66	protected against ingress of dust protected against powerful jets of water or heavy seas
IP67	protected against ingress of dust protected against immersion of water between 15cm - 1m for 30 minutes
IP68	protected against ingress of dust protected against immersion of water under pressure for long periods

IK RATING

above the surface)

IK02	protected against 0.2 joules impact (equivalent to 0.25kg mass dropped from 80mm above the surface)
ІКОЗ	protected against 0.35 joules impact (equivalent to 0.25kg mass dropped from 140mm above the surface)
IK04	protected against 0.5 joules impact (equivalent to 0.25kg mass dropped from 200mm above the surface)
IK05	protected against 0.7 joules impact (equivalent to 0.25kg mass dropped from 280mm above the surface)
1K06	protected against 1 joules impact (equivalent to 0.25kg mass dropped from 400mm above the surface)
IK07	protected against 2 joules impact (equivalent to 0.5kg mass dropped from 400mm above the surface) $$
IKOB	protected against 5 joules impact (equivalent to 1.7kg mass dropped from 300mm above the surface)
IK09	protected against 10 joules impact (equivalent to 5.0kg mass dropped from 200mm above the surface)

protected against 20 joules impact (equivalent to 5.0kg mass dropped from 400mm above the surface)

protected against 0.14 joules impact (equivalent to 0.25kg mass dropped from 56mm